

WELGOME TO PLATINUM SPAS

It gives us great joy to introduce you to Platinum Spas – Europe's leading innovative hot tub and swim spa brand.

With a focus on innovation, the latest technology and an abundance of features, the improved Deluxe range includes a number of improvements. With five models in the range all now boasting premium features and upgrades including the brand new all seater Seville.

All Platinum Spas hot tubs now include the award-winning energy efficient insulation Platinum Premium Shield. This is designed by the Superior Heatlock Insulation Process (SHIP) which provides a considerable difference in the heat retained in the hot tub as well as a reduction in energy costs.

Now more than ever it is important we look after our wellbeing and spend time looking after ourselves and our wellness. This is our focus here at Platinum Spas – we want to help you focus on improving your health and wellbeing with a hot tub or swim spa.

Your journey to ultimate relaxation starts here.

Platinum Spasterm

YOUR WELLNESS IS IMPORTANT TO US

MIN SUBSTITION ...

We focus on improving wellness and offer a global range of award-winning hot tubs and swim spas to suit every customer's needs. Our hot tubs and swim spas aim to improve wellness, help you relax, spend quality time with loved ones and lead happier and healthier lives.

WHAT ARE THE BENEFITS OF A HOTTUBAND SWIM SPA

A hot tub or swim spa not only brings you hours of enjoyment but has a number of health benefits too. It can help to reduce stress and anxiety, relieves headaches, helps to burn fat faster and is even great for your skin.

Hot tubs can boost your circulation and reduce strain on the heart, lowers blood pressure and can even help improve your sleep.

Hot tubs are also great if you have aching joints from injuries, arthritis or other conditions. The warm water and bubbles can help to soothe any aches and pains, often to lasting effect. A swim spa also gives you the benefit of exercise as well as relaxation. They can form an important part of the day to day fitness regime of anyone that wants to stay in good shape.

Swim spas can offer different exercise stations, either swimming or rowing against the powerful built-in jets will provide an intense workout.

Soothe away your stresses with a soak in a hot tub or swim spa.

WHO ARE PLATINUM SPAS

Platinum Spas offers the widest choice of award-winning hot tubs and swim spas in the Superior Wellness portfolio.

Taking pride in the quality of our hot tub and swim spas and using the latest technology on the build and design work to create cutting edge products.

Our Values

Our brand values at Platinum Spas are hugely important to us and we live and breathe them every day:

Quality

Every hot tub and swim spa we produce is of the highest quality.

Choice

We focus on improving wellness and offer a wide range of award-winning hot members at the heart of tubs and swim spas to suit everything we do. every customer's needs.

Care

We put our customers. partners and team

Innovation

Striving for world class design and features with innovation at the forefront with two decades of experience.

WHY GHOOSE PLATINUM SPAS

I ETT

Putting our customers and partners at the heart of everything we do, always innovating to bring you high quality premium products.

We focus on improving wellness and offer a global range of awardwinning hot tubs and swim spas to suit every customer's needs.

Everything we do is beyond expectations.

A MAR CATCONSINE D

HAND QUALITY GRAFTSMANSHIP

We take care and pride in every hot tub we make with each one uniquely crafted by hand during the build.

Our skilled teams use their hands to ensure every detail is to the highest quality standard, where this isn't possible, we use the latest technologies to maintain our high levels of quality. The stainless steel structure is hand welded for each spa with the fibre-glassing hand sprayed then hand rolled. All plumbing is assembled by hand and manually glued and fitted and some of the jet holes are hand drilled or manually cut. Our brand is consistent with all hot tubs built to the same high standard, but each hot tub is actually custom made with many of the processes by hand.



INNOVATION AND DESIGN

We take pride in the quality of our hot tub and swim spas from the controls we use down to the pipework materials. We use the latest technology on the build and design work to create cutting edge products ensuring we go beyond expectations for our customers.

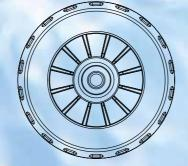


JET DESIGN AND FORMATION

More jets do not equal a better hydromassage, but the right jets do. Utilising the perfect mix of air and water – to deliver a massage that reduces stress and lower back pain, improves sleep and post exercise recovery. It will also alleviate restless leg syndrome, cramps, arthritis and fibromyalgia, improving your overall wellbeing.

A regular hydromassage routine can be more beneficial than you realise.

Seats designed to follow the contours of the body and recessed jets are placed to perfectly match the muscle structure of the human form, which delivers a comfortable, premium hydromassage experience for most body types.



BUYING WITH Gonfidence

Quality reassurance

With Platinum Spas, you can have confidence in the components used. We are proud to partner with industry leading suppliers to bring you the highest quality hot tubs with the best hydrotherapy experience. Superior Wellness, world's fastest growing hot tub manufacturer, provides the warranty for Platinum Spas.



Structure with lifetime warranty'

Hot tubs are often subjected to extreme changes in weather, so having a solid structural frame that doesn't warp, shrink or contract in such harsh conditions is incredibly important while they are supporting vast volumes of water.

All Platinum Spas hot tubs are built around an impressive tubular stainless steel framework, due to its robustness we are proud to give a lifetime warranty^{*} on its integrity.

Warranty over view

***5 years warranty on the shell surface of the spa**: Superior Wellness warrants the shell surface of the spa against blistering, cracking, and delamination.

3 years warranty on Control box and display module: Superior Wellness warrants the display and the spa control box against defects in materials and workmanship. This warranty is not given on fuses, bulbs and gaskets.

3 years on pumps: Superior Wellness warrants the jet and circ pumps against defects in materials and workmanship.

2 years warranty on plumbing: Superior Wellness warrants the plumbing against leaks from fittings, pipes, drains, joints, internal plumbing, bonded parts, jet housings.

1 year warranty on the cabinet of the spa: Superior Wellness warrants the cabinet against cracking, peeling of the surface, due to defects in the material or workmanship. Fading and weathering of the surface will naturally occur over time and is not considered to be warrantable defects.

2 years warranty on the ozone generator: Superior Wellness warrants the ozone generator against defects in materials or workmanship.

2 years warranty on the audio system components: Superior Wellness warrants the factory installed audio components (i.e. power supply, speakers, wires, etc.) against defects in materials or workmanship. This includes Bluetooth modules.

2 years warranty on LED lights: Superior Wellness warrants the factory installed LED lights against defects in materials or workmanship.

1 year warranty on the thermo cover: Superior Wellness warrants the thermo cover against defects in materials or workmanship.

1 years warranty on plastic components: Superior Wellness warrants the filter housing, pillows, diverters, waterfalls, cup holders. Defects due to water chemistry are not covered.

2 years warranty on jets: Superior Wellness warrants the jets against defects in materials or workmanship, this does not cover jets failing due to lack of maintenance and poor water chemistry.

^{*} Lifetime warranty period 10 years.

^{*} Any damage found must be reported within 30 days with images. Any damage not reported and in time worsens maybe rejected.

CONTROL AT YOUR FINGERTIPS

We use Balboa as our control system, recognised globally for its high quality and innovation always providing the latest technology. On every Platinum Spas hot tub and swim spa we use Balboa heaters, control panels and control board.

Platinum Spas control panels have WIFI as an option where the customer can control the hot tub from any 3G enabled location. With color screen and directional key pads users can go through their settings and have their hot tub or swim spa set up perfectly for their needs with ease.



Ozone

Every Platinum Spas product comes with the Superior Wellness Ozone^{*} as standard; an electronic sanitiser for your hot tub. This helps to reduce the presence of impurities and microbial life within the hot tub water.

When the Ozone is infused into water, it is able to effectively kill many kinds of bacteria and viruses without the need for adding excessive amounts of chemicals.

It purifies naturally, producing ozone from the atmosphere.

The Superior Wellness Ozone in your hot tub can reduce maintenance time and cost, prolong equipment life and can reduce the chloramines scent. Some people believe that ozonised water also feels softer to their skin.





Our components

All Platinum Spas products come with synthetic composite side panels, perfect for all weather conditions. The side panels are easily changeable incase of damages caused by the end user. We only use high quality components which are industry leading.

SW (Superior Wellness) pumps

We take pride in our components used, this is why we use SW (Superior Wellness) pumps.

They are equipped with the industry's most advanced quality testing, inspection equipment. The pumps provide a powerful massage working with the jet layout and quantity to leave you feeling relaxed and revitalised.



Aristech Acrylic

We use Aristech Acrylic; the brand supplies acrylic sheets to the world's leading brands for the manufacturing of hot tubs and swim spas.

The Aristech Acrylics brand has blended innovation, manufacturing expertise and industry-leading customer service, to become the preferred brand of acrylic sheet for OEMs, fabricators and designers worldwide.

ENERGY EFFICIENT Insulation

Our Platinum Premium Shield features on all Platinum Spas hot tubs.

This combines **five different types of insulation** to retain the heat within the cabinet by the **Superior Heatlock Insulation Process (SHIP)** providing a considerable difference in the heat retained in the hot tub as well as a reduction in energy costs.

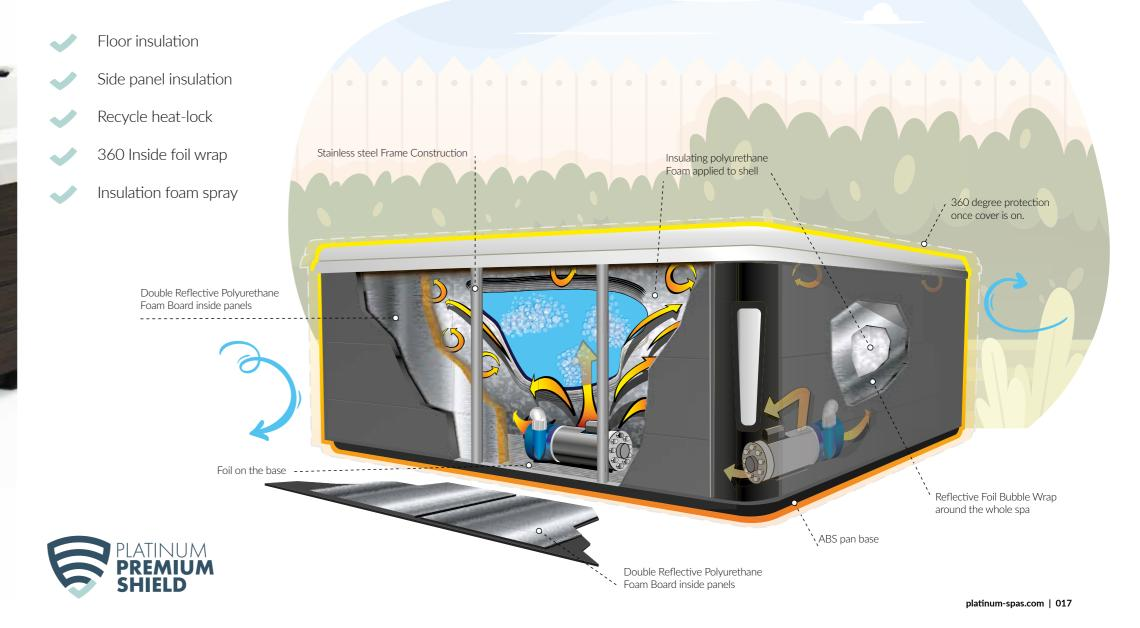
By reflecting the heat back inwards, the wasted heat created by the pumps and other components can be recycled. The heat is then used to help maintain the temperature through heat transfer via the vast amount of plumbing, this assists with the overall running costs.



Tested to CEC standards







The manufacturer has certified this product to the California Energy Commission in accordance with California law.

016 | platinum-spas.com

Image shown above is Barcelona Hot Tub, Premium range

PLATINUM PREMIUM Shield explained

BRAND FEATURES



Platinum EverBase

Platinum Spas are built from the ground up, with a rigid pan-base which is made from a tough ABS plastic that is further strengthened with fibreglass giving superb structural integrity along with longevity.

The addition of reflective insulating bubble foil acts as a thermal sock and is designed to eliminate the cold penetrating the inside of the spa by bouncing the cold away.



Platinum EverFrame

Platinum Spas is designed to be used anywhere in the world and to withstand all environments. To meet these challenging demands, the spas are built with a tubular 304 grade stainless steel frame.

By using a stainless-steel frame, the spa is more stable and therefore will not expand, contract, twist or warp in changing temperatures or weather conditions that a hot tub may be subjected to.

Being tubular, EverFrame is perfectly designed to absorb and evenly disseminate the weight of the largest modern hot tub, especially with the vast volumes of water they can hold.








Platinum Superior-Zone

Water quality is extremely important and the addition of our Superior-Zone helps keep your water crystal clear, whilst also reducing the amount of sanitising chemicals used.

Longevity is what our patented ozone has been designed for and it will provide years of worry-free purification, long after many ozone generators have given up. Working quietly in the background our Superior-Zone is looking after your water both day and night, meaning the hot tub is ready to use at any time.

Superior-Zone is fitted as standard on all Platinum Spa models, as we believe good water clarity shouldn't come at an additional cost.





Platinum Illumination

Illumination is a key component of a fulfilling hot tub experience. Chromotherapy is a science and refers to the positive influence lights have on the body and mind.

All Platinum Spas models are fitted with an array of multi-coloured LED lights that can be simply controlled with a push of a button. If you are in the mood to have an individual colour or want our mood lighting where the colours softly fading between each other, the choice is yours.



Platinum Melody

There is nothing better than a soothing massage while listening to your favourite music, radio station, podcast or even a book and achieving this has never been easier thanks to our Platinum Melody system.

This high-quality Bluetooth system is fitted as standard to all models and is very simply to use. Simply search, then connect your smartphone or model device to the hot tubs Bluetooth and away you go.





Platinum Hydromassage

Hydrotherapy is one of the main reasons why people purchase a hot tub. It's important to offer a variety of jet configurations, and therefore each seat within our Platinum Spas hot tubs offer different styles and layouts of jets.

From reverse mould shoulder jets, to larger pulsating back jets and even powerful foot jets for great reflexology we have designed seats to produce a massage for every requirement.

We feel that you should be in control of the massage you receive, so each jet can be turned up or down to allow the pressure you want. We also have Air Valve controls to introduce air into the water stream which makes the jets more powerful or you can reduce it for a subtler massage.



Platinum Liquid Effects

Relaxation comes from many forms and there is nothing better or relaxing when looking at a waterfall or fountains and enjoying the sound they project. We have taken inspiration from these to produce a variety of Liquid Effects to enhance your soak time and relaxation. With pop up fountains and wide waterfalls offering different visual and sounds effects.

For the night time bather, we have added Platinum Illumination so you can take advantage of wonderful fountains and waterfalls as all Liquid Effect features are backlit enabling you to view the stunning dancing water.



FINDING YOUR PERFECT HOT TUB

A Platinum Spas hot tub not only brings you hours of enjoyment but a number of health benefits too.

Soothe away your **daily stresses**, **aches** and **pains** with a soak in a hot tub and improve your wellbeing.

Perfect for families, couples and friends or simply to have some me time to relax.

Choose from a range of high quality, premium hot tubs to suit your needs including size, budget, type and features.

FEATURES TO LOOK OUT FOR





<u>چ</u>

Water fountain

Buil	d quality	Po	wer and control	Ener	gy efficienc [,]
	Superior Aristech Acrylic finish		Optional WiFi app based control		High densit
	Hand rolled fibre glass shell	$\left \begin{smallmatrix} 0 \\ 0 \\ 0 \\ 0 \\ 0 \\ 0 \\ 0 \\ 0 \\ 0 \\ 0 $	Balboa control panel	\bigotimes	Premium m
	Color choices				
X	No maintenance cabinet	VVa	ater Care	Hydr	otherapy
Jest .	High impact moulded ABS base	<u></u>	Ozone water purifying system	@	Rotational j
Ĩ	No kink PVC plumbing				Individual s
				0	Stainless st
				0	Directional

y lockable spa cover

Ilti-layer insulation

at pressure controls

el jet casings




Great value and quality with premium features

Introducing the improved Deluxe range.

With a focus on innovation and the latest technology, the range now boasts premium features and upgrades.

Designed with comfort in mind and more energy efficient than ever before. Start your hot tub journey with the Deluxe range.

SHELL COLOR OPTIONS



Sterling Silver

Midnight Canyon

SIDE PANEL AT A GLANCE

Odyssey





Tahiti



Dimensions

83 x 67 x 34 inch

Insulation



Hot tub features

ññ VvV

People

3

Seat layout

4 seats



Seville











We have certified this product to the California Energy Commission in accordance with California law









We have certified this product to the California Energy Commission in accordance with California law



People

Seat layout

7 seats

7

Dimensions 79 x 79 x 35 inch



 \bigcirc Jets

48

2 HP cont



Insulation Heater Pumps Circulation Pump 2 x 5 BHP, 5.5kw Platinum Premium Shield 1 x 0.5HP

729 lbs

Hot tub features

չ≋



Lighting

Hydrotherapy







50 Amp / 220V



6

Palma

Dimensions 79 x 79 x 35 inch



ð Weight 753 lbs



83

۶ ۳

Power Supply 50 Amp / 220V

Seat layout	Seat layout Insulation		Pumps	Circulation Pump
5 seats + 1 lounger	Platinum Premium Shield	5.5kw	2 x 6 BHP, 3 HP cont	1 x 0.5HP





- 😣

۳Ŷ

*»



026 | platinum-spas.com



Energy efficiency

Refresh





People 6

Dimensions

79 x 79 x 35 inch

Weight	Jets
729 lbs	49

P


Seat layout Insulation		Heater	Pumps	Circulation Pump
5 seats + 1 lounger	Platinum Premium Shield	5.5kw	2 x 5 BHP, 2 HP cont	1 x 0.5HP

Q

Hot tub features

Hot tub experience

Hydrotherapy 8 (0









Power and control

Build quality

<u>≯</u>≋







30 x 2.2 inch Jets



We have certified this product to the California Energy Commission in accordance with California law

لح لي ل

Power Supply 50 Amp / 220V







Dimensions 79 x 79 x 35 inch

....



* 6 4 6

3833

3932





47



Seat layout Insulation Circulation Pump Heater Pumps 2 x 5 BHP, 3 seats + 2 loungers Platinum Premium Shield 5.5kw 1 x 0.5HP 2 HP cont

Hot tub features

չ≋

*»

Lighting

)))<u>-</u>(-

People

5

Нарру

Hot tub experience Hydrotherapy 8







Water Care



Energy efficiency







12 x 4 inch Jets





We have certified this product to the California Energy Commission in accordance with California law

Power
50 Amp

er Supply p / 220V

platinum-spas.com	02
-------------------	----


























PREMIUM

Luxury and innovation: the ultimate hot tub experience

Our most luxurious products, this range has been built to the highest quality standard. With a focus on innovation and the latest technology, the abundance of features offers the ultimate hot tub experience.

Our Premium range has new and innovative features such as water fountains, integrated filter cover and foot massage function.

SHELL COLOR OPTIONS



Sterling Silver

Midnight Canyon

Odyssey

SIDE PANEL AT A GLANCE





Arizona



4 x 3.5 inch Jets



-		
000		
$\gamma\gamma\gamma$		
ννν		
uvu		

People

3



84 x 64 x 35 inch



625 lbs





Jets 43

Power Supply 50 Amp / 220V

Seat layout Insulation		Heater	Pumps	Circulation Pump
1 seat + 2 loungers	Platinum Premium Shield	5.5kw	2 x 5 BHP, 2 HP cont	1 x 0.53HP

Hot tub features





Water Care





Lighting

¥≋ ¥≋



Power and control



Å



Topaz







0	3 x 5 inch Jets
0	20 x 3.5 inch Jets
0	29 x 2 inch Jets



People 3

Dimensions 87 x 61 x 35 inch

Weight 650 lbs \bigcirc Jets 64

Energy efficiency

10 x 5 inch Jets

9 x 3.5 inch Jets

45 x 2 inch Jets

Seat layout Insulation Heater Pumps Circulation Pump 2 x 6 BHP 5.5kw 1 x 0.53HP 1 seat + 2 loungers Platinum Premium Shield 3 HP cont

Q

Hot tub features



¥» €

Lighting

Power and control

<u>₩</u> ×≈ ₹

®

Hydrotherapy

0

Build quality



Water Care

<u>____</u>

۶ ۳ Power Supply 50 Amp / 220V

ññ VvV People

5

Dimensions 83 x 83 x 37 inch

ð Weight

842 lbs




52

۶ţ Power Supply 50 Amp / 220V

Seat layout Insulation Circulation Pump Heater Pumps 2 x 5 BHP 5.5kw 1 x 0.5 HP 3 seats + 2 loungers Platinum Premium Shield 2 HP cont






030 | platinum-spas.com

Barcelona

Onyx

				2 x 7 inch Jets 15 x 5 inch Jets 8 x 3.5 inch Jets 61 x 2 inch Jets		
	Dimensions 3 x 88 x 37 inch	Weight 972 lbs	Jets 86	ب ول Power Supply 60 Amp / 240V	People 5 8	Dimensions 7 x 87 x 37 in
Seat layout	Insulation	Heater	Pumps	Circulation Pump	Seat layout	Ir
3 seats + 2 loungers	Platinum Premium Shie	ld 5.5kw	3 x 6 BHP 3 HP cont	1 x 0.53HP	3 seats + 2 loungers	Platinum
Hot tub features Hot tub experience	Hydrotherapy	Water Care	Energ	gy efficiency	Hot tub features Hot tub experience	Hydrothe
	Power and control B	uild quality		\checkmark	—	Power and co







03

5.







nensions 87 x 37 inch

Weight 1036 lbs

0004 00 0100

۲

Jets 90

Power Supply 60 Amp / 240V

Seat layout	Insulation	Heater Pumps		Circulation Pump	
3 seats + 2 loungers	Platinum Premium Shield	5.5kw	4 x 5 BHP 2 HP cont	1 x 0.53 HP	



Water Care

Energy efficiency











Power and control



<u>_____</u>





0



Santorini



Tokyo





000	トノ
- 0 -	

People 6

Seat layout

5 seats + 1 lounger



ð Weight

820 lbs

Heater

5.5kw

Water Care

 \bigcirc Jets 52

Pumps

2 x 5 BHP,

2 HP cont

3 x 5 inch Jets

20 x 3.5 inch Jets

29 x 2 inch Jets

۶ ۳ Power Supply 50 Amp / 220V

Circulation Pump

1 x 0.5 HP

n VVV

Dimensions

ð Weight 950 lbs

Jets

۶¢ Power Supply 60 Amp / 220V

Seat layout	Insulation	Heater	Pumps	Circulation Pump	
5 seats + 1 lounger	Platinum Premium Shield	5.5kw	3 x 6 BHP, 3 HP cont	1 x 0.53 HP	





Hot tub experience

¥» €

Lighting

Power and control

@

Build quality

<u>₩</u> >≈ 7

032 | platinum-spas.com

 \bigcirc

Hydrotherapy

Insulation

Platinum Premium Shield

÷

Energy efficiency

People 6

88 x 88 x 37 inch

89

Hot tub features Hot tub experience

Infinity







2 x 5 inch Jets





$\textcircled{\begin{subarray}{c} \hline \hline$	4 x 5 inch Jets
$\textcircled{\begin{subarray}{c} \hline \hline$	18 x 3.5 inch Jets
	62 x 2 inch Jets
(^C	۲ ۲



6

People

Seat layout

5 seats + 1 lounger

83 x 83 x 37 inch

Dimensions

Insulation

Platinum Premium Shield

Hydrotherapy

0

۲



Heater

5.5kw

Water Care

ل ل Power Supply 50 Amp / 220V

Circulation Pump

1 x 0.5HP

People

Dimensions 102 x 87 x 37 inch



1125 lbs



84

Power Supply 60 Amp / 240V

Seat layout Insulation Circulation Pump Heater Pumps 3 x 5 BHP, 7 seats + 1 lounger Platinum Premium Shield 5.5kw 1 x 0.53 HP 2 HP cont

Hot tub features



8

Hydrotherapy

۲

Water Care

Energy efficiency





₩ ¥≋ ∰



Power and control



Build quality



P

Jets

91

Pumps

2 x 6 BHP,

3 HP cont



Energy efficiency

Lighting



(iii)



<u>م</u>









Monaco







21 x 3.5 inch Jets

21 x 2 inch Jets



0	23 x 5 inch Jets
0	14 x 3.5 inch Jets
0	27 x 2 inch Jets

n VVV		
People	Dimensions	

Dimensions 79 x 79 x 37 inch

Insulation

Platinum Premium Shield



Heater

5.5kw

Water Care

÷

(P) (P)

Jets

53

Pumps

2 x 5 BHP,

2 HP cont

۶ ۳ Power Supply 50 Amp / 220V

Circulation Pump

1 x 0.5 HP

Energy efficiency

Dimensions 91 x 91 x 38 inch

People

7

Oslo

ð Weight



64

۶¢ Power Supply

60 Amp / 240V

Seat layout Insulation Heater Pumps Circulation Pump 3 x 6 BHP, 5.5kw 1 x 0.53 HP 7 seats Platinum Premium Shield 3 HP cont

980 lbs





₩ ¥≈ ∭

5

Seat layout

4 seats + 1 lounger

Hot tub features

Hot tub experience

\$v €

Lighting

Power and control

Build quality

®

Hydrotherapy

 \bigcirc

034 | platinum-spas.com

Colombo



Marseille





Seat layout

7 seats

7

People

Dimensions 83 x 83 x 38 inch

Insulation

Platinum Premium Shield

Hydrotherapy

 \bigcirc

Weight 805 lbs

Heater

5.5kw

Water Care

÷

P

Jets

48

Pumps

2 x 5 BHP,

2 HP cont

ð

ل ل

0

17 x 5 inch Jets

9 x 3.5 inch Jets

22 x 2 inch Jets

Dimensions 79 x 79 x 37 inch

Q Weight

774 lbs



ل لي ل

Power Supply

Seat layout Insulation Heater Circulation Pump Pumps 0.5 HP 3 seats + 2 loungers

Hot tub features

People

5

Hydrotherapy

Water Care

Energy efficiency





Lighting

Build quality Power and control



8









50 Amp / 220V

Platinum Premium Shield	5.5kw	2 x 5 BHP, 2 HP cont	1 x 0.

Å» €

Lighting

Hot tub experience

8



Power and control

Build quality

<u>م</u>





platinum-spas.com | 035



1 x 0.53 HP

Energy efficiency

Mykonos









People **4**

Dimensions **75 x 75 x 37 inch**



Jets 16

۶ ۳

Power Supply 20 Amp / 220V

Seat layout	Insulation	Heater	Pumps	Circulation Pump
4 seats	Platinum Premium Shield	5.5kw	1 x 6 BHP, 3 HP cont	N/A

Hot tub features



Hydrotherapy

 \bigcirc

Water Care

<u>_____</u>

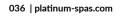


Lighting

Build quality Power and control



@





FINDING YOUR PERFECT SWIM SPA

A swim spa can provide a number of benefits including family fun, light training, or a more strenuous workout plus plenty of space for you to relax.

-

(mann)

The second second

A......................

SHELL COLOR OPTIONS



Sterling Silver

SIDE PANEL AT A GLANCE





Zelus







People

3











Dimensions 224 x 89 x 59 inch

Weight 2756 lbs

Jets 42

Power Supply 60 Amp / 240V

Seat layout	Insulation	Heater	Pumps	S Pumps	Circulation Pump
1 seat + 2 loungers	Platinum Premium Shield	5.5kw	1 x 6 BHP 3 HP cont	3 x 6 BHP 3 HP cont	1 x 1 HP

Hot tub features

Hot tub experience

Hydrotherapy

Water Care

Energy efficiency







Build quality

Å





platinum-spas.com | 039



Lighting





Power and control

Eros



ŶŶŶ

People

3


Seat layout

Hot tub features

Hot tub experience

¥» €

Lighting



040 | platinum-spas.com



CHOOSING Your Hottub AND SWIM SPA

We know that choosing your hot tub or swim spa is a big decision and can be confusing with the different models. To make it easier please view our comparison table which lists all of the hot tub features at a glance.

		Beloke		
Tahiti	Seville	Нарру	Refresh	Palma
4	7	5	6	6
83 x 67 x 34	79 x 79 x 35			
4 seats	7 seats	3 seats + 2 loungers	5 seats + 1 lounger	5 seats + 1 lounger
TP500	TP500	TP500	TP500	TP500
663	729	751	729	753
35	48	47	49	83
~	~	~	~	~
•	•	•	•	•
~	~	~	~	~
~	~	~	~	~
32 Amp / 220V	50 Amp / 220V	50 Amp / 220V	50 Amp / 220V	50 Amp / 220V
1 x 5 BHP, 2 HP continuous	2 x 6 BHP, 3 HP continuous			
1 x 0.5				

Deluxe

Range

Range

ΉP

Premium

Mykonos	Arizona	Topaz	Santorini	Kenya	Infinity	Barcelona	Tokyo	Onyx	Maximus	Monaco	Marseille	Colombo	Oslo
4	3	3	6	5	6	5	6	5	8	5	5	7	7
75 x 75 x 37	84 x 64 x 35	87 x 61 x 35	83 x 83 x 37	83 x 83 x 37	83 x 83 x 37	88 x 88 x 37	88 x 88 x 37	87 x 87 x 37	102 x 87 x 37	79 x 79 x 37	79 x 79 x 37	83 x 83 x 38	91 x 91 x 38
4 seats	1 seat + 2 loungers	1 seat + 2 loungers	5 seats + 1 lounger	3 seats + 2 loungers	5 seats + 1 lounger	3 seats + 2 loungers	5 seats + 1 lounger	3 seats + 2 loungers	7 seats + 1 lounger	4 seats + 1 lounger	3 seats + 2 loungers	7 seats	7 seats
TP500	TP700	Spa Touch 2T	TP700	TP700	Spa Touch 2T	Spa Touch 2T	Spa Touch 2T	Spa Touch 2T	TP700	TP700	TP700	TP700	Spa Touch 2T
683	625	650	820	842	823	972	950	1036	1125	729	774	805	980
16	43	64	52	52	91	86	89	90	84	53	58	48	64
~	~	۲	٢	۲	>	~	~	~	>	~	~	>	>
•	•	•	•	•	•	•	•	•	•	•	•	•	•
~	~	>	>	>	>	~	~	~	>	~	~	>	~
~	~	>	×	>	>	~	~	~	>	~	~	>	•
20 Amp / 220V	50 Amp / 220V	60 Amp / 240V	50 Amp / 220V	60 Amp / 240V	60 Amp / 240V	50 Amp / 220V	50 Amp / 220V	50 Amp / 220V	60 Amp / 240V				
1 x 6 BHP, 3 HP continuous	2 x 5 BHP, 2 HP continuous	2 x 6 BHP, 3 HP continuous	2 x 5 BHP, 2 HP continuous	2 x 5 BHP, 2 HP continuous	2 x 6 BHP, 3 HP continuous	2 x 6 BHP, 3 HP continuous	3 x 6 BHP, 3 HP continuous	4 x 5 BHP, 2 HP continuous	3 x 5 BHP, 2 HP continuous	2 x 5 BHP, 2 HP continuous	2 x 5 BHP, 2 HP continuous	2 x 5 BHP, 2 HP continuous	3 x 6 BHP, 3 HP continuous
×	1 x 0.53	1 x 0.53	1 x 0.5	1 x 0.5	1 x 0.5	1 x 0.53	1 x 0.53	1 x 0.53	1 x 0.53	1 x 0.5	1 x 0.5	1 x 0.53	1 x 0.53

Range

Swim Spas

Models	Eros	Zelus	Helios
People	3	4	6
Dimensions (inch)	177 × 89 × 59	224 × 89 × 59	232 × 89 × 59
Seat layout	2 seats	2 seats + 1 lounger	4 seats + 1 lounger
Control	Spa Touch 2T	Spa Touch 2T	Spa Touch 2T
Weight (lbs)	2756	1786	2765
Jets	22	42	53
LED Lighting	~	~	~
Music	4	•	•
Ozone	~	~	~
Platinum Premium Shield	~	~	~
Power (amp)	60A / 240V	60A / 240V	60A/50A / 240V
Pumps (HP)	1 x 6 BHP, 3 HP continuous	1 x 6 BHP, 3 HP continuous	2 x 5 BHP, 2 HP continuous
S Pumps (HP)	3 x 6 BHP, 3 HP continuous	3 x 6 BHP, 3 HP continuous	3 x 6 BHP, 3 HP continuous
Circulation Pump (HP)	1 × 1	1 × 1	1 × 1



SUPPORT

We put our customers at the heart of everything we do and strive to go beyond expectations.

We are here to support you every step of the way and advise you on how to look after your hot tub so you can enjoy it for many years to come. Refer back to your hot tub manual for troubleshooting issues and the chemical guide for maintenance tips. Alternatively, take a look at our Frequently Asked Questions for answers to our most popular questions.

For more advice, information, manuals and guides, please visit our website at **platinum-spas.com**

FAQS

Hot tub FAQs

How long should I stay inside a hot tub?

The length of time you spend in a hot tub might vary depending on a number of variables, including your age, health, environment, water temperature, and personal choice. It is often advised to soak in a hot tub for anywhere between 15 and 45 minutes at a temperature of up to 102 degrees Fahrenheit.

If you've never used a hot tub before, we advise beginning with shorter soaks until you progressively increase your tolerance, adapt to the setting, or discover which suits you the most. To ensure the safest method to enjoy hydrotherapy if you have a pre-existing health problem, we advise that you first speak with your doctor.

How many seats do I need?

This is different for each customer depending on who will be using it – a couple, family or friends. Even if there will only be two people using the hot tub, different options of seats will allow you to soothe different muscles. You may also require a greater number of loungers rather than seats. We have varying options and can help you decide.

How often should I drain my hot tub?

How often you drain your hot tub depends on a number of factors, including how frequently the spa is used, the quality of the water used to fill it, and how well the water is maintained. For optimum performance, we generally advise draining, cleaning, and refilling the hot tub every three to four months.

I would like to sink my hot tub into the decking, is this possible?

We do not advise you to position your hot tub with decking built around it or underground as it can significantly impact future maintenance requirements. If you wish to do this, we advise you consult a structural engineer to ensure that your decking is capable of safely and adequately supporting the full weight of your hot tub when in use. The hot tub should be 8 inches proud of the top of the decking to allow for the cover to clip onto the side.

What are the access requirements?

It is the customer's responsibility to ascertain whether there is adequate space for the delivery of the hot tub. You must have a minimum width of 3.3 feet and a minimum height of 8 foot. Please check the full access requirements with your hot tub retailer.

Swim Spa FAQs

Does my swim spa come with a drainage outlet?

Yes, your swim spa does come with a drainage outlet that is located at the bottom of the swim spa. However, a quicker way to drain your swim spa would be with a submersible pump.


How hot does a swim spa get?

The water temperature can be set up to 90 degrees. The ideal water temperature for swimming is around low 80s. If you want to lounge in the therapy seats and relax then we recommend you set it to be around 90 degrees.

In the swim spas which have dual temperature units, where there is a barrier between the swim area and the hot tub; the hot tub side of the unit can be heated to 90 degrees.

Can someone sit in a seat whilst another person is swimming?

Yes, you may get a little wet from any splashes but sit back, relax and enjoy watching them swim or workout.



GETTING IN TOUCH

For more information please speak to our friendly and dedicated team members.

Find & follow us on





Retailer information